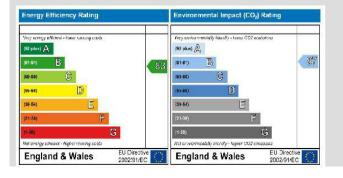




The J-class yacht **Velsheda** was designed by Charles Ernest Nicholson and built in 1933 by Camper and Nicholsons at Gosport, Hampshire. She was built for businessman William Lawrence Stephenson and named after his three daughters. Velma, Sheila and Daphne. Between 1933 and 1936, she won many races and competed with other great vachts such as Britannia, Endeavour and Shamrock V.She was laid up in 1937 and was relaunched after a complete rebuild in 1997.

Velsheda Court, 70 Preston Road Preston, Weymouth DT3 6PX

Prices from £275,000



Specification

Luxury Kitchen

Individually designed with a choice of doors and Worktops (subject to Programme) Gas Hob and Electric Oven Stainless Steel Extract hood Integrated Fridge/Freezer Integrated Dishwasher Integrated Washer/drver Low energy / Low Voltage Downlights Low energy Under Cupboard Lighting Quality Vinyl Tiled Flooring

Bathrooms and En-Suites

Fully Tiled walls Contemporary Ideal Standard Sanitaryware Thermostatically controlled Showers Glazed Shower Screens with Chrome Edgings Mirror Lights with Shaver Sockets Low Voltage Downlights Stylish Extract Fan Heated Towel Rail Quality Vinyl Tiled Flooring

Heating

Energy Efficient Combination Boiler Wall mounted Thermostat and Thermostatic Radiator Valves

Bedrooms

Bespoke fitted wardrobes and furniture to all Master **Bedrooms**

En-Suite Bath or Shower Rooms to All Master Bedrooms



Doors, Internal Joinery and Finishes

Oak veneer doors throughout Solid Oak Skirting's, Architraves and Window Boards **Ouality Chrome Door Furniture** Smooth Plastered Walls and ceilings Ouality Carpets to all areas other than Kitchens and bathrooms

Communications

Telephone/ Broadband Points in Cupboard, Lounge and Bedrooms. Integrated wiring for satellite and/or Terrestrial TV to

Lounge and Bedrooms

Choice of TV Position to Lounge Areas

External

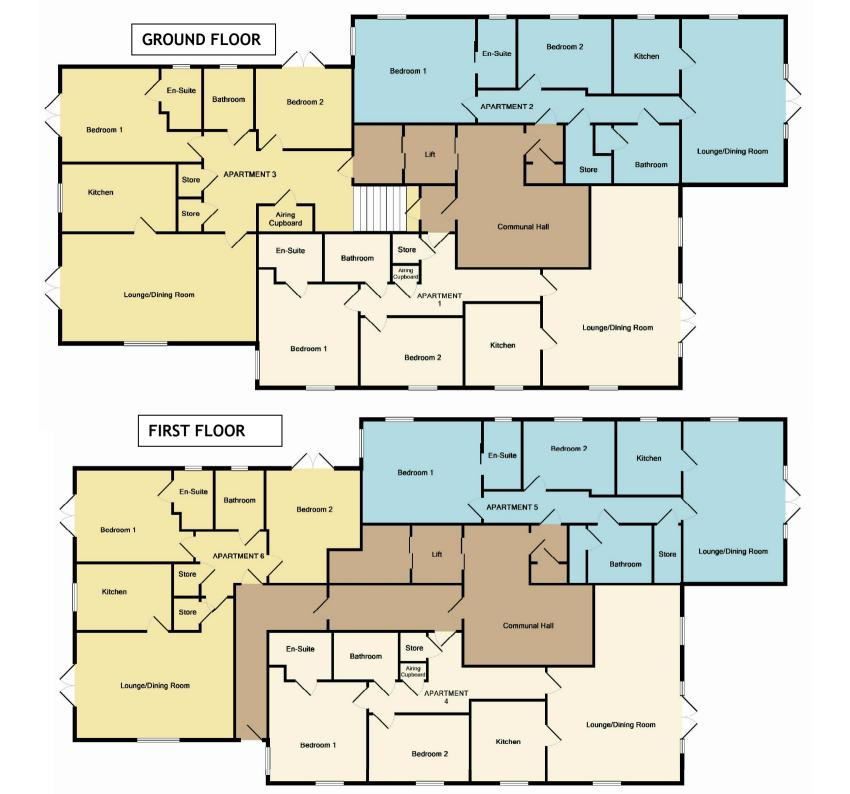
High Efficiency Rehau U.P.V.C Double Glazed Units Stainless Steel Glazed Balustraded Balconies Powder Coated Juliette Balconies to First and second Floor Allocated Parking Space to Each Apartment Visitor Parking (Two Spaces allowed on the development)

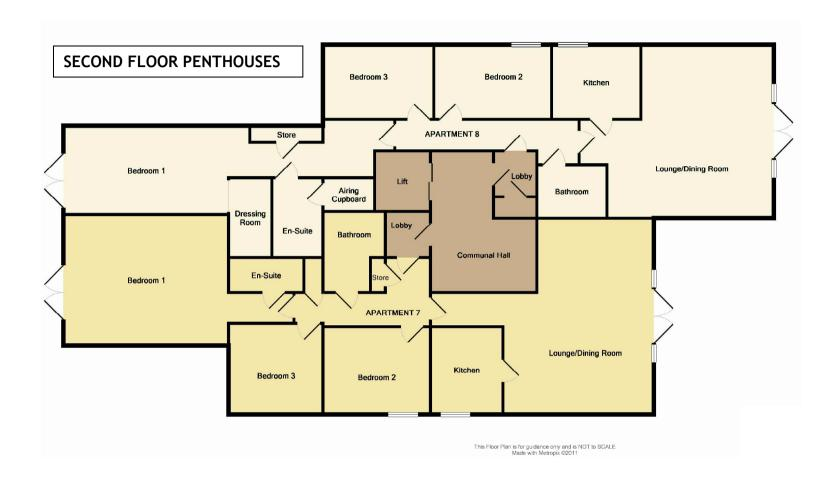
Landscaped Gardens and Access Cycle and Bin Stores

Security and Peace of Mind

Lift access to all Floors Door Entry System with intercom Mains Powered Smoke Detection within all Apartments Security Locks to Apartment Entrance Doors Suited To Main Entrance Door PREMIER Building Guarantee

Please note that images depict the local area and the main image of the development is computer generated





PLEASE NOTE:

Measurements quoted are approximate and for guidance only. Fixtures, fittings, services & appliances have not been tested and therefore no guarantee can be given that they are in working order. Images have been produced for information and it cannot be inferred that any item shown is included with the property.

These particulars are believed to be correct but their accuracy is not guaranteed and they do not constitute an offer or form part of a contract.

Solicitors are specifically requested to verify the sales particulars details in the pre-contract enquiries, in particular: price, local and other searches.

Goadsby & Harding (Residential) Ltd Registered Office: 99 Holdenhurst Road, Bournemouth, Dorset BH8 8DY Registered in England No. 1871280



PRESTON

Chalbury Corner Preston, Weymouth, DT3 6HA

> t: 01305 832021 e: preston@goadsby.com

Velsheda Court is a quality development of six, two bedroom apartments and two, three bedroom Penthouse apartments, developed by Devon and Dorset Properties Ltd as their latest landmark development in Preston. The chairman, Ray McIntyre, has been building homes in the southwest since 1972 with his philosophy being one of concentrating on providing high quality properties with a particular attention to detail.

Amenities

Preston offers all the services and retail outlets for day-to-day needs, complemented by nearby Weymouth. The surrounding towns and villages offer a number of weekly open-air markets for local foods, arts and crafts, clothing and almost anything else.

Preston is an ideal base for exploring the beauty of the Jurassic Coast World Heritage Site and the tranquil delights of the west Dorset hinterland often ignored by transient tourists.

The area abounds in country pubs, nature trails and footpaths, sites of historic and cultural interest, offering an almost endless agenda of excursions, activities and attractions.

Communications

Preston Road lies on a regular bus route to Weymouth, which offers connection to the National Express coach network at Kings Statue. The nearest railway stations are at Upwey (1.7m) on the Waterloo-Weymouth line via Bournemouth and Southampton, and in Weymouth (2m).

Bournemouth International Airport is 28 miles. There is a regular ferry service from Weymouth to St. Malo in France and the Channel Islands.

Ground Floor		Apartment 5	
Apartment 1		Lounge/Dining Room Kitchen	19'2" x 12'0" 8'11" x 7'10"
Lounge/Dining Room	23'2" x 16'8" narrowing to 10'5"	Bedroom 1 Bedroom 2	14'0" x 12'2" 10'11" x 8'4"
Kitchen	9'8" x 8'0"	Bathroom	7'9" x 5'11"
Bedroom 1 Bedroom 2	12'0" x 11'8" 11'11" x 8'2"	Apartment 6	
Bathroom	7'11" x 5'9"		471411 401711
Apartment 2		Lounge/Dining Room Kitchen	17'6" x 12'7" 11'0" x 7'10"
	401211 421011	Bedroom 1	12'4" x 11'0"
Lounge/Dining Room Kitchen	19'2" x 12'0" 8'11" x 7'10"	Bedroom 2	13'2" x 11'3" narrowing to 6'2"
Bedroom 1	14'0" x 12'2"	Bathroom	7'2" x 5'11"
Bedroom 2 Bathroom	10'11 x 8'4" 7'9" x 5'11"	Second Floor	
	, , ,, ,,		
Apartment 3		Apartment 7	
Lounge/Dining Room	22'7" x 12'7"	Lounge/Dining Room	23'2" x 13'6"
Kitchen Bedroom 1	13'4" x 7'10" 12'4" x 11'0"	Kitchen	narrowing to 10'5" 9'8" x 8'0"
Bedroom 2	11'3" x 9'5"	Bedroom 1	16'4" x 14'6"
Bathroom	7'2" x 5'11"	Bedroom 2 Bedroom 3	11'11" x 9'8" 11'8" x 9'11"
First Floor		Bathroom	9'0" x 6'11"
Apartment 4		Apartment 8	
Lounge/Dining Room	23'2" x 16'8" narrowing to 10'5"	Lounge/Dining Room	19'2" x 18'5" narrowing to 14'8"
Kitchen	narrowing to 10'5" 9'8" x 8'0"	Kitchen	narrowing to 14'8" 9'10" x 8'4"
Kitchen Bedroom 1	narrowing to 10'5" 9'8" x 8'0" 12'0" x 11'8"	Kitchen Bedroom 1	narrowing to 14'8" 9'10" x 8'4" 20'7" x 9'9"
Kitchen	narrowing to 10'5" 9'8" x 8'0"	Kitchen	narrowing to 14'8" 9'10" x 8'4"

Bedroom 3

Rathroom

12'3" x 8'4"

7'9" x 5'11"





